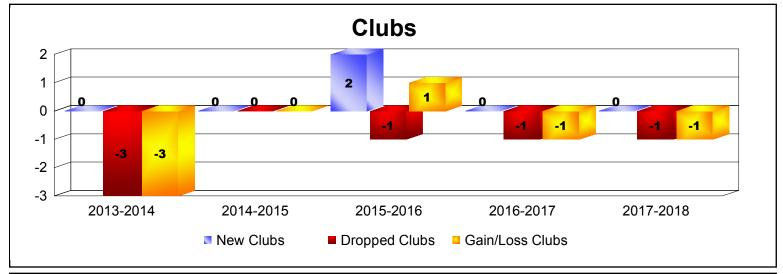
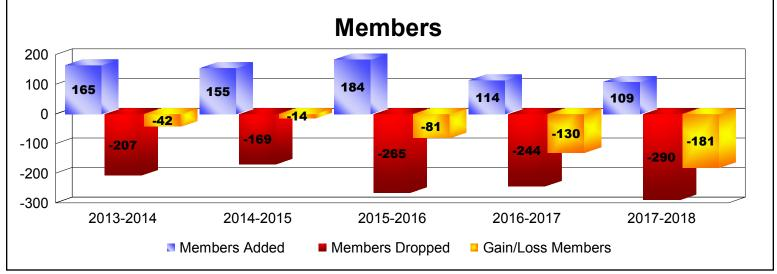
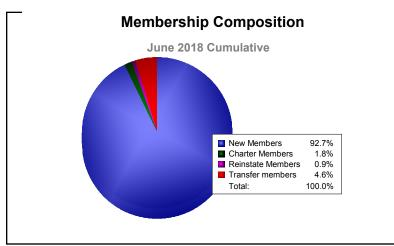
District 107 C

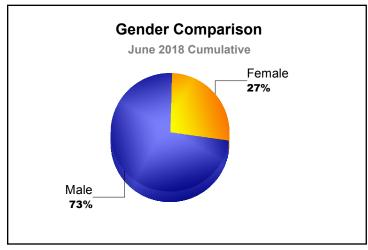
As of June 2018 Cumulative

Year	New Clubs	Dropped Clubs	Gain/ Loss Clubs	New Members	Charter Members	Reinstate Members	Transfer Members	Total Member Added	Total Members Dropped	Gain/ Loss Members
2013-2014	0	-3	-3	152	0	1	12	165	-207	-42
2014-2015	0	0	0	145	0	2	8	155	-169	-14
2015-2016	2	-1	1	108	47	1	28	184	-265	-81
2016-2017	0	-1	-1	103	4	1	6	114	-244	-130
2017-2018	0	-1	-1	101	2	1	5	109	-290	-181
Average	0	-1	-1	122	11	1	12	145	-235	-90









MBR0065 Page 1 of 1 8/27/2018 9:22:18AM